

Hemp Quality Assurance Testing CERTIFICATE OF ANALYSIS

DATE ISSUED 11/02/2021



SC Laboratories California LLC. | 100 Pioneer Street, Suite E, Santa Cruz, CA 95060 | 866-435-0709 | sclabs.com | C8-0000013-LIC | ISO/IES 17025:2017 PJLA Accreditation Number 87168 © 2021 SC Labs all rights reserved. Trademarks referenced are trademarks of either SC Labs or their respective owners. MKT0002 REV8 6/21 CoA ID: 211029P010-001 Summary Page

Hemp Quality Assurance Testing CERTIFICATE OF ANALYSIS

CBDMD EXFOLIATING FACE MASK 4 OZ 400 MG | DATE ISSUED 11/02/2021



Tested by high-performance liquid chromatography with diode-array detection (HPLC-DAD).

Method: QSP 1157 - Analysis of Cannabinoids by HPLC-DAD

TOTAL THC: Not Detected

Total THC (∆9THC+0.877*THCa)

TOTAL CBD: 464.478 mg/unit

Total CBD (CBD+0.877*CBDa)

TOTAL CANNABINOIDS: 551.908 mg/unit

Total Cannabinoids (Total THC) + (Total CBD) + (Total CBG) + (Total THCV) + (Total CBC) + (Total CBDV) + Δ 8THC + CBL + CBN

TOTAL CBG: 48.308 mg/unit Total CBG (CBG+0.877*CBGa)

TOTAL THCV: ND Total THCV (THCV+0.877*THCVa)

TOTAL CBC: ND Total CBC (CBC+0.877*CBCa)

TOTAL CBDV: 1.474 mg/unit Total CBDV (CBDV+0.877*CBDVa)

Terpenoid Analysis

Terpene analysis utilizing gas chromatographyflame ionization detection (GC-FID).

Method: QSP 1192 - Analysis of Terpenoids by GC-FID



CANNABINOID TEST RESULTS - 10/31/2021

COMPOUND	LOD/LOQ (mg/g)	MEASUREMENT UNCERTAINTY (mg/g)	RESULT (mg/g)	RESULT (%)
CBD	0.004/0.011	± 0.1962	4.096	0.4096
CBG	0.002/0.006	± 0.0265	0.426	0.0426
CBN	0.001/0.007	± 0.0123	0.332	0.0332
CBDV	0.002/0.012	± 0.0007	0.013	0.0013
Δ9THC	0.002/0.014	N/A	ND	ND
THCa	0.001/0.005	N/A	ND	ND
Δ8THC	0.01/0.02	N/A	ND	ND
тнсу	0.002/0.012	N/A	ND	ND
THCVa	0.002/0.019	N/A	ND	ND
CBDa	0.001/0.026	N/A	ND	ND
CBDVa	0.001/0.018	N/A	ND	ND
CBGa	0.002/0.007	N/A	ND	ND
CBL	0.003/0.010	N/A	ND	ND
СВС	0.003/0.010	N/A	ND	ND
CBCa	0.001/0.015	N/A	ND	ND
SUM OF CANNAE	BINOIDS	4.867 mg/g	0.4867%	

Unit Mass: 113.398 grams per Unit

g and p	
Δ9THC per Unit	ND
Total THC per Unit	ND
CBD per Unit	464.478 mg/unit
Total CBD per Unit	464.478 mg/unit
Sum of Cannabinoids per Unit	551.908 mg/unit
Total Cannabinoids per Unit	551.908 mg/unit

TERPENOID TEST RESULTS - 10/31/2021

COMPOUND	LOD/LOQ (mg/g)	MEASUREMENT UNCERTAINTY (mg/g)	RESULT (mg/g)	RESULT (%)
Limonene	0.005/0.016	± 0.0047	0.327	0.0327
Fenchone	0.009/0.028	± 0.0086	0.297	0.0297
α Bisabolol	0.008/0.026	± 0.0135	0.252	0.0252
α Phellandrene	0.006/0.020	± 0.0025	0.184	0.0184
α Pinene	0.005/0.017	± 0.0011	0.130	0.0130
Myrcene	0.008/0.025	± 0.0008	0.060	0.0060
βPinene	0.004/0.014	± 0.0005	0.041	0.0041
p-Cymene	0.005/0.016	± 0.0007	0.026	0.0026
Sabinene	0.004/0.014	N/A	<loq< th=""><th><loq< th=""></loq<></th></loq<>	<loq< th=""></loq<>
Camphor	0.006/0.019	N/A	<loq< th=""><th><loq< th=""></loq<></th></loq<>	<loq< th=""></loq<>
Camphene	0.005/0.015	N/A	ND	ND

Continued on next page

SC Laboratories California LLC. | 100 Pioneer Street, Suite E, Santa Cruz, CA 95060 | 866-435-0709 | sclabs.com | C8-0000013-LIC | ISO/IES 17025:2017 PJLA Accreditation Number 87168 © 2021 SC Labs all rights reserved. Trademarks referenced are trademarks of either SC Labs or their respective owners. MKT0002 REV8 6/21 CoA ID: 211029P010-001 Page 2 of 7

Hemp Quality Assurance Testing CERTIFICATE OF ANALYSIS

CBDMD EXFOLIATING FACE MASK 4 OZ 400 MG | DATE ISSUED 11/02/2021



Terpene analysis utilizing gas chromatographyflame ionization detection (GC-FID).

Method: QSP 1192 - Analysis of Terpenoids by GC-FID

Limonene

1

A monoterpene with a fragrance that can be described as orangey, citrusy, sweet and tart. It is most commonly found in nature as D-Limonene and is a primary contributor to the distinct scent of orange peels, from which it is commonly derived. Found in numerous pines, red maple, silver maple, aspens, cottonwoods, hemlocks, sumac, cedar, junipers...etc.

Fenchone

A monoterpnenoid ketone that has a fragrance that can be described as being similar to camphor with an herbal, woody and fresh scent. It is a constituent of absinthe. Found in lavender, wormwood, cedarleaf, fennel, tansy...etc.

α Bisabolol

A sesquiterpene alcohol with a fragrance that can be described as floral, peppery, sweet and clean. Found in chamomile, figwort, yarrow, skullcaps, lavender, ironwort, germander...etc.



Pesticide Analysis

Pesticide and plant growth regulator analysis utilizing high-performance liquid chromatography-mass spectrometry (HPLC-MS) or gas chromatography-mass spectrometry (GC-MS).

*GC-MS utilized where indicated.

Method: QSP 1212 - Analysis of Pesticides and Mycotoxins by LC-MS or QSP 1213 - Analysis of Pesticides by GC-MS



TERPENOID TEST RESULTS - 10/31/2021 continued

COMPOUND	LOD/LOQ (mg/g)	MEASUREMENT UNCERTAINTY (mg/g)	RESULT (mg/g)	RESULT (%)
3 Carene	0.005/0.018	N/A	ND	ND
α Terpinene	0.005/0.017	N/A	ND	ND
Eucalyptol	0.006/0.018	N/A	ND	ND
Ocimene	0.011/0.038	N/A	ND	ND
γ Terpinene	0.006/0.018	N/A	ND	ND
Sabinene Hydrate	0.006/0.022	N/A	ND	ND
Terpinolene	0.008/0.026	N/A	ND	ND
Linalool	0.009/0.032	N/A	ND	ND
Fenchol	0.010/0.034	N/A	ND	ND
(-)-lsopulegol	0.005/0.016	N/A	ND	ND
Isoborneol	0.004/0.012	N/A	ND	ND
Borneol	0.005/0.016	N/A	ND	ND
Menthol	0.008/0.025	N/A	ND	ND
Terpineol	0.016/0.055	N/A	ND	ND
Nerol	0.003/0.011	N/A	ND	ND
Citronellol	0.003/0.010	N/A	ND	ND
R-(+)-Pulegone	0.003/0.011	N/A	ND	ND
Geraniol	0.002/0.007	N/A	ND	ND
Geranyl Acetate	0.004/0.014	N/A	ND	ND
α Cedrene	0.005/0.016	N/A MA	ND	ND
β Caryophyllene	0.004/0.012	N/A	ND	ND
trans-β-Farnesene	0.008/0.025	N/A	ND	ND
α Humulene	0.009/0.029	N/A	ND	ND
Valencene	0.009/0.030	N/A	ND	ND
Nerolidol	0.009/0.028	N/A	ND	ND
Caryophyllene Oxide	0.010/0.033	N/A	ND	ND
Guaiol	0.009/0.030	N/A	ND	ND
Cedrol	0.008/0.027	N/A	ND	ND
TOTAL TERPENOIDS			1.317 mg/g	0.1317%

PESTICIDE TEST RESULTS - 10/31/2021 OPASS

COMPOUND	LOD/LOQ (µg/g)	ACTION LIMIT (µg/g)	MEASUREMENT UNCERTAINTY (µg/g)	RESULT (µg/g)	RESULT
Abamectin	0.03/0.10	0.3	N/A	ND	PASS
Acephate	0.02/0.07	5	N/A	ND	PASS
Acequinocyl	0.02/0.07	4	N/A	ND	PASS
Acetamiprid	0.02/0.05	5	N/A	ND	PASS
Aldicarb	0.03/0.08	≥ LOD	N/A	ND	PASS
Azoxystrobin	0.02/0.07	40	N/A	ND	PASS
Bifenazate	0.01/0.04	5	N/A	ND	PASS

Continued on next page

SC Laboratories California LLC. | 100 Pioneer Street, Suite E, Santa Cruz, CA 95060 | 866-435-0709 | sclabs.com | C8-0000013-LIC | ISO/IES 17025:2017 PJLA Accreditation Number 87168 © 2021 SC Labs all rights reserved. Trademarks referenced are trademarks of either SC Labs or their respective owners. MKT0002 REV8 6/21 CoA ID: 211029P010-001 Page 3 of 7

Hemp Quality Assurance Testing CERTIFICATE OF ANALYSIS

CBDMD EXFOLIATING FACE MASK 4 OZ 400 MG | DATE ISSUED 11/02/2021

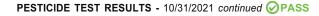


Pesticide Analysis Continued

Pesticide and plant growth regulator analysis utilizing high-performance liquid chromatography-mass spectrometry (HPLC-MS) or gas chromatography-mass spectrometry (GC-MS).

*GC-MS utilized where indicated.

Method: QSP 1212 - Analysis of Pesticides and Mycotoxins by LC-MS or QSP 1213 - Analysis of Pesticides by GC-MS



COMPOUND	LOD/LOQ (µg/g)	ACTION LIMIT (µg/g)	MEASUREMENT UNCERTAINTY (µg/g)	RESULT (µg/g)	RESULT
Bifenthrin	0.02/0.05	0.5	N/A	ND	PASS
Boscalid	0.03/0.09	10	N/A	ND	PASS
Captan	0.19/0.57	5	N/A	ND	PASS
Carbaryl	0.02/0.06	0.5	N/A	ND	PASS
Carbofuran	0.02/0.05	≥ LOD	N/A	ND	PASS
Chlorantraniliprole	0.04/0.12	40	N/A	ND	PASS
Chlordane*	0.03/0.08	≥ LOD	N/A	ND	PASS
Chlorfenapyr*	0.03/0.10	≥ LOD	N/A	ND	PASS
Chlorpyrifos	0.02/0.06	≥ LOD	N/A	ND	PASS
Clofentezine	0.03/0.09	0.5	N/A	ND	PASS
Coumaphos	0.02/0.07	≥ LOD	N/A	ND	PASS
Cyfluthrin	0.12/0.38	1	N/A	ND	PASS
Cypermethrin	0.11/0.32	1	N/A	ND	PASS
Daminozide	0.02/0.07	≥ LOD	N/A	ND	PASS
DDVP (Dichlorvos)	0.03/0.09	≥ LOD	N/A	ND	PASS
Diazinon	0.02/0.05	0.2	N/A	ND	PASS
Dimethoate	0.03/0.08	≥ LOD	N/A	ND	PASS
Dimethomorph	0.03/0.09	20	N/A	ND	PASS
Ethoprop(hos)	0.03/0.10	≥ LOD	N/A	ND	PASS
Etofenprox	0.02/0.06	≥ LOD	N/A	ND	PASS
Etoxazole	0.02/0.06	1.5	N/A	ND	PASS
Fenhexamid	0.03/0.09	10	N/A	ND	PASS
Fenoxycarb	0.03/0.08	≥ LOD	N/A	ND	PASS
Fenpyroximate	0.02/0.06	2	N/A	ND	PASS
Fipronil	0.03/0.08	≥ LOD	N/A	ND	PASS
Flonicamid	0.03/0.10	2	N/A	ND	PASS
Fludioxonil	0.03/0.10	30	N/A	ND	PASS
Hexythiazox	0.02/0.07	2	N/A	ND	PASS
Imazalil	0.02/0.06	≥ LOD	N/A	ND	PASS
Imidacloprid	0.04/0.11	3	N/A	ND	PASS
Kresoxim-methyl	0.02/0.07	1	N/A	ND	PASS
Malathion	0.03/0.09	5	N/A	ND	PASS
Metalaxyl	0.02/0.07	15	N/A	ND	PASS
Methiocarb	0.02/0.07	≥ LOD	N/A	ND	PASS
Methomyl	0.03/0.10	0.1	N/A	ND	PASS
Methyl parathion	0.03/0.10	≥ LOD	N/A	ND	PASS
Mevinphos	0.03/0.09	2 LOD	N/A	ND	PASS
Myclobutanil	0.03/0.09	9	N/A	ND	PASS
Naled	0.02/0.07	0.5	N/A N/A	ND	PASS
Oxamyl	0.02/0.07	0.5	N/A N/A	ND	PASS
Paclobutrazol	0.02/0.05	≥ LOD	N/A	ND	PASS



Continued on next page

SC Laboratories California LLC. | 100 Pioneer Street, Suite E, Santa Cruz, CA 95060 | 866-435-0709 | sclabs.com | C8-0000013-LIC | ISO/IES 17025:2017 PJLA Accreditation Number 87168 © 2021 SC Labs all rights reserved. Trademarks referenced are trademarks of either SC Labs or their respective owners. MKT0002 REV8 6/21 CoA ID: 211029P010-001 Page 4 of 7

Hemp Quality Assurance Testing CERTIFICATE OF ANALYSIS

CBDMD EXFOLIATING FACE MASK 4 OZ 400 MG | DATE ISSUED 11/02/2021



Pesticide Analysis Continued

Pesticide and plant growth regulator analysis utilizing high-performance liquid chromatography-mass spectrometry (HPLC-MS) or gas chromatography-mass spectrometry (GC-MS).

*GC-MS utilized where indicated.

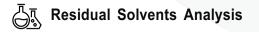
Method: QSP 1212 - Analysis of Pesticides and Mycotoxins by LC-MS or QSP 1213 - Analysis of Pesticides by GC-MS



Mycotoxin analysis utilizing high-performance liquid chromatography-mass spectrometry (HPLC-MS).

Method: QSP 1212 - Analysis of Pesticides and Mycotoxins by LC-MS

Exclusions³ see last page



Residual Solvent analysis utilizing gas chromatography-mass spectrometry (GC-MS).

Method: QSP 1204 - Analysis of Residual Solvents by GC-MS

Exclusions⁴ see last page



PESTICIDE TEST RESULTS - 10/31/2021 continued OPASS

COMPOUND	LOD/LOQ (µg/g)	ACTION LIMIT (µg/g)	MEASUREMENT UNCERTAINTY (µg/g)	RESULT (µg/g)	RESULT
Pentachloronitrobenzene*	0.03/0.09	0.2	N/A	ND	PASS
Permethrin	0.04/0.12	20	N/A	ND	PASS
Phosmet	0.03/0.10	0.2	N/A	ND	PASS
Piperonylbutoxide	0.02/0.07	8	N/A	ND	PASS
Prallethrin	0.03/0.08	0.4	N/A	ND	PASS
Propiconazole	0.02/0.07	20	N/A	ND	PASS
Propoxur	0.03/0.09	≥ LOD	N/A	ND	PASS
Pyrethrins	0.04/0.12	1	N/A	ND	PASS
Pyridaben	0.02/0.07	3	N/A	ND	PASS
Spinetoram	0.02/0.07	3	N/A	ND	PASS
Spinosad	0.02/0.07	3	N/A	ND	PASS
Spiromesifen	0.02/0.05	12	N/A	ND	PASS
Spirotetramat	0.02/0.06	13	N/A	ND	PASS
Spiroxamine	0.03/0.08	≥ LOD	N/A	ND	PASS
Tebuconazole	0.02/0.07	2	N/A	ND	PASS
Thiacloprid	0.03/0.10	≥ LOD	N/A	ND	PASS
Thiamethoxam	0.03/0.10	4.5	N/A	ND	PASS
Trifloxystrobin	0.03/0.08	30	N/A	ND	PASS

MYCOTOXIN TEST RESULTS - 10/31/2021 O PASS

COMPOUND	LOD/LOQ (µg/kg)	ACTION LIMIT (µg/kg) U	MEASUREMENT NCERTAINTY (µg/kg)	RESULT (µg/kg)	RESULT
Aflatoxin B1	2.0/6.0		N/A	ND	
Aflatoxin B2	1.8/5.6		N/A	ND	
Aflatoxin G1	1.0/3.1		N/A	ND	
Aflatoxin G2	1.2/3.5		N/A	ND	
Total Aflatoxin		20		ND	PASS
Ochratoxin A	6.3/19.2		N/A	ND	

RESIDUAL SOLVENTS TEST RESULTS - 11/01/2021 📿 PASS

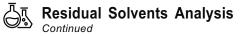
COMPOUND	LOD/LOQ (µg/g)	ACTION LIMIT (µg/g)	MEASUREMENT UNCERTAINTY (µg/g)	RESULT (µg/g)	RESULT
Propane	10/20	5000	N/A	ND	PASS
Butane	10/50	5000	N/A	ND	PASS
Pentane	20/50	5000	N/A	ND	PASS
Hexane	2/5	290	N/A	ND	PASS
Heptane	20/60	5000	N/A	ND	PASS
Benzene	0.03/0.09	1	N/A	ND	PASS
Toluene	7/21	890	N/A	ND	PASS

Continued on next page

SC Laboratories California LLC. | 100 Pioneer Street, Suite E, Santa Cruz, CA 95060 | 866-435-0709 | sclabs.com | C8-0000013-LIC | ISO/IES 17025:2017 PJLA Accreditation Number 87168 © 2021 SC Labs all rights reserved. Trademarks referenced are trademarks of either SC Labs or their respective owners. MKT0002 REV8 6/21 CoA ID: 211029P010-001 Page 5 of 7

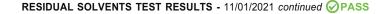
Hemp Quality Assurance Testing CERTIFICATE OF ANALYSIS

CBDMD EXFOLIATING FACE MASK 4 OZ 400 MG | DATE ISSUED 11/02/2021



Residual Solvent analysis utilizing gas chromatography-mass spectrometry (GC-MS).

Method: QSP 1204 - Analysis of Residual Solvents by GC-MS



COMPOUND	LOD/LOQ (µg/g)	ACTION LIMIT (µg/g)	MEASUREMENT UNCERTAINTY (µg/g)	RESULT (µg/g)	RESULT
Total Xylenes	50/160	2170	N/A	ND	PASS
Methanol	50 / 200	3000	N/A	ND	PASS
Ethanol	20/50		N/A	ND	
Isopropyl Alcohol	10/40		N/A	ND	
Acetone	20/50	5000	N/A	ND	PASS
Ethyl ether	20/50	5000	N/A	ND	PASS
Ethylene Oxide	0.3/0.8	1	N/A	ND	PASS
Ethyl acetate	20/60	5000	N/A	ND	PASS
Chloroform	0.1/0.2	1	N/A	ND	PASS
Methylene chloride	0.3/0.9	1	N/A	ND	PASS
Trichloroethylene	0.1/0.3	1	N/A	ND	PASS
1,2-Dichloroethane	0.05/0.1	1	N/A	ND	PASS
Acetonitrile	2/7	410	N/A	ND	PASS

Heavy Metals Analysis

Heavy metal analysis utilizing inductively coupled plasma-mass spectrometry (ICP-MS).

Microbiology Analysis

Analysis conducted by polymerase chain reaction

Method: QSP 1160 - Analysis of Heavy Metals by ICP-MS

PCR AND PLATING

(PCR) and fluorescence detection of microbiological contaminants.

Method: QSP 1221 - Analysis of Microbiological Contaminants

Analysis conducted by 3M[™]Petrifilm[™] and plate counts of microbiological contaminants.

Method: QSP 6794 - Plating with 3M[™] Petrifilm[™]

HEAVY METALS TEST RESULTS - 10/30/2021 🔗 PASS

COMPOUND	LOD/LOQ (µg/g)	ACTION LIMIT (µg/g)	MEASUREMENT UNCERTAINTY (µg/g)	RESULT (µg/g)	RESULT
Arsenic	0.02/0.1	0.42	N/A	ND	PASS
Cadmium	0.02/0.05	0.27	N/A	ND	PASS
Lead	0.04/0.1	0.5	N/A	<loq< th=""><th>PASS</th></loq<>	PASS
Mercury	0.002/0.01	0.4	N/A	ND	PASS

MICROBIOLOGY TEST RESULTS (PCR) - 11/02/2021 OPASS

COMPOUND	ACTION LIMIT	RESULT	RESULT
Shiga toxin-producing Escherichia coli	Not Detected in 1g	ND	PASS
Salmonella spp.	Not Detected in 1g	ND	PASS
Listeria monocytogenes	Not Detected in 1g	ND	PASS

MICROBIOLOGY TEST RESULTS (PLATING) - 11/02/2021 OPASS

COMPOUND	ACTION LIMIT (cfu/g)	RESULT (cfu/g)	RESULT
Total Aerobic Bacteria	100	ND	PASS
Total Yeast and Mold	10	ND	PASS



SC Laboratories California LLC. | 100 Pioneer Street, Suite E, Santa Cruz, CA 95060 | 866-435-0709 | sclabs.com | C8-0000013-LIC | ISO/IES 17025:2017 PJLA Accreditation Number 87168 © 2021 SC Labs all rights reserved. Trademarks referenced are trademarks of either SC Labs or their respective owners. MKT0002 REV8 6/21 CoA ID: 211029P010-001 Page 6 of 7

Hemp Quality Assurance Testing CERTIFICATE OF ANALYSIS

CBDMD EXFOLIATING FACE MASK 4 OZ 400 MG | DATE ISSUED 11/02/2021

్లీ∴ Foreign Material ఈ Analysis

Visual analysis includes, but is not limited to, sand, soil, cinders, dirt, mold, hair, insect fragments, and mammalian excreta.

Method: QSP 1226 - Analysis of Foreign Material in Cannabis and Cannabis Products

FOREIGN MATERIAL TEST RESULTS - 10/30/2021 🔗 PASS

COMPOUND	ACTION LIMIT	RESULT
Total Sample Area Covered by Sand, Soil, Cinders, or Dirt	>25%	PASS
Total Sample Area Covered by Mold	>25%	PASS
Total Sample Area Covered by an Imbedded Foreign Material	>25%	PASS
Insect Fragment Count	> 1 per 3 grams	PASS
Hair Count	> 1 per 3 grams	PASS
Mammalian Excreta Count	> 1 per 3 grams	PASS

NOTES

1. Exclusions: QSP 1213 - Sample Certification: California Code of Regulation Title 4 Division 19

2. Exclusions: QSP 1212 - Sample Certification: California Code of Regulation Title 4 Division 19

3. Exclusions: Sample Certification: California Code of

Regulation Title 4 Division 19 : Ochratoxin A - Action Limit: 20 $\mu g/kg$

4. Exclusions: Sample Certification: California Code of Regulation Title 4 Division 19

